WALL SHADOWS GRAND

Charles Kalpakian

Famiglia di lampade da parete creano inedite scenografie luminose per un'illuminazione diffusa a LED.

Disponibili di differenti dimensioni, sono realizzate in alluminio tagliato a laser e verniciato bianco opaco.



LAMPING

Source LED board Total power 59W

Emission diffused Indirect
Switching dimmable, 1-10V, push

 Tension
 110/240V

 Color temperature
 3000K

 Luminous flux
 2050lm

 Typ CRI
 80

 Energy class
 A+

Materials Aluminium

Notes DALI version on request, horizontal and vertical mounting

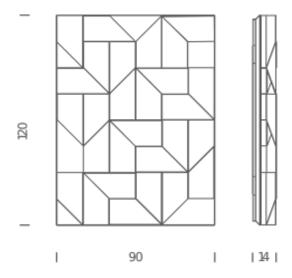
Net lamp weight 30 kg

Codes Structure WSH LWW 31 white

PACKAGE

Package 01 Dimension: 110x140x30 cm / Gross weight: 40 kg

Certificazioni



WALL SHADOWS LONG

Charles Kalpakian

A family of wall lamps, they create unusual luminous sets with LED diffused lighting.

Available in different sizes, they are made of laser-cut aluminum and matt white painted.



LAMPING

Source LED board Total power 30W

Emissiondiffused IndirectSwitchingdimmable 1-10VTension110/240VColor temperature3000KLuminous flux1050ImTyp CRI80Energy classA+

Materials Aluminium

Notes DALI version on request, horizontal and vertical mounting

Net lamp weight 9 kg

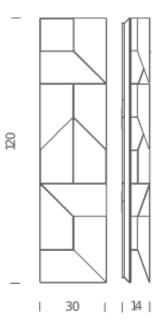
Codes Structure

WSH LWW 34 white

PACKAGE

Package 01 Dimension: 135x40x24 cm / Gross weight: 16 kg

Certificazioni



WALL SHADOWS MOYEN

Charles Kalpakian

A family of wall lamps, they create unusual luminous sets with LED diffused lighting.

Available in different sizes, they are made of laser-cut aluminum and matt white painted.



LAMPING

Source LED board Total power 11W

Emission diffused Indirect
Switching dimmable 1-10V
Tension 110/240V
Color temperature 3000K
Luminous flux 445Im

Typ CRI 80 Energy class A+

Materials Aluminium

Notes DALI version on request, horizontal and vertical mounting

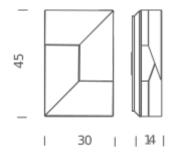
Net lamp weight 3 kg

Codes Structure WSH LWW 33 white

PACKAGE

Package 01 Dimension: 55x55x35 cm / Gross weight: 4,5 kg

Certificazioni



WALL SHADOWS PETIT

Charles Kalpakian

A family of wall lamps, they create unusual luminous sets with LED diffused lighting.

Available in different sizes, they are made of laser-cut aluminum and matt white painted.



LAMPING

Source LED board
Total power 8W

Emission diffused Indirect
Switching dimmable 1-10V
Tension 110/240V
Color temperature 3000K
Luminous flux 435Im
Typ CRI 80

Materials Aluminium

Notes DALI version on request, horizontal and vertical mounting

Д+

Net lamp weight 1,7 kg

Codes Structure
WSH LWW 32 white

PACKAGE

Energy class

Package 01 Dimension: 40x50x25 cm / Gross weight: 2,7 kg

Certificazioni

